Physics 141. Mechanics (Honors)

Frank L. H. Wolfs Department of Physics and Astronomy University of Rochester

1

Physics 141. What are we going to talk about today?

- Goals of the course
- Who am I?
- Who are you?
- Course information:
 - Text books

 - Lectures
 Recitations
 Homework
 Laboratories
 Exams
 Diagnostic tests
- Units and Measurements
- Measurement Errors and Error Analysis

Department of Physics and Astronomy, University of Rochester, Lecture 01, Page 2

2

Physics 141. Goal of the course.

- Physics 141 is a introductory mechanics honors course for science and engineering majors.
- · Course topics include motion (linear, rotational, and harmonic), forces, work, energy, conservation laws, and thermodynamics.
- I assume that you have some knowledge of calculus, but techniques will be reviewed when needed.
- I assume you have prior knowledge of physics, based on taking physics in



high school. Frank L. H. Wolfs

Physics 141. Who am I?

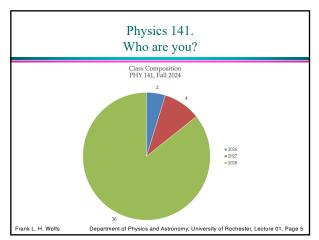
- I am Frank Wolfs!
- I am a professor in the Department of Physics and Astronomy .
- I am an experimental nuclear physicist. I have looked for the quark-gluon plasma (the state of matter that existed a few microseconds after the Big Bang) at Brookhaven National Laboratory on Long Island. Currently, I am looking for dark matter at the Sanford Underground Research Facility (SURF) in South Dakota.



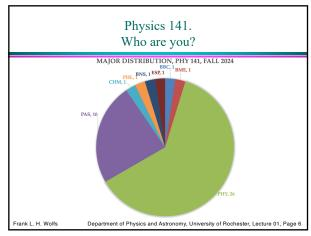
• I consider teaching a very important component of my job, and will do whatever I

can to ensure you succeed in this course.

Department of Physics and Astronomy, University of Rochester, Lecture 01, Page



5



Physics 141. Course Information.

- Text Books:
- Required: R. Chabay and B. Sherwood, Matter & Interactions, Volume 1, Modern Mechanics, 4th
- edition. **Recommended**: P Bevington and D. Robinson, Data Reduction and Error Analysis.



For quizzes and conceptual tests, we will use the Poll Everywhere tool (using a web browser or text message). In order to receive credit for your answers, you will need to register to Poll Everywhere with your UR email





or PollEv.com/frankwolfs050

address. Frank L. H. Wolfs

7

Physics 141. Course Components.

- Focus on the concepts of the material, and its connections to
- material, and its connections to areas outside physics.

 Not a recital of the text book!

 The lecture presentation is interspersed with conceptual questions and quizzes, solved with and without help from your neighbors.
- Recitations/Workshops:

 - Small group meetings with a trained teaching assistant.
 Review course materials and assignments.
 Consistent attendance of
- Consistent attendance of recitations correlates with better



8

Physics 141. Course Components.

- Homework assignments:
 Homework is assigned to practice the material covered in this course and to enhance your analytical problem-solving skills.
 You will need to struggle with the assignments to do well in this course.
 - course.

 You will need to make sure you fully understand the solution to these

 - problems!

 Note: late submissions will not be graded.
- · Laboratories:
 - The laboratories give you hands-on experience with making measurements and interpreting data.

 The laboratories are a required component of the course. No labs, no
- Note: late submissions will not be graded.

Frank L. H. Wolfs

Physics 141. Course Components.

• Exams:

- The exams test you on your basic understanding of the material and your quantitative problem-solving skills.
 There will be 3 midterm exams and 1 final exam.
- On each exam you will be provided with a formula sheet that lists all
 equations that are relevant for the material covered on the exam. There is no need to memorize formulas; you need to focus on understanding how to use them and when to use them.

• Final grades:

- · Calculated in 4 different ways: the highest grade counts.
- No grading on a curve: grade scale is fixed and known to you!

Department of Physics and Astronomy, University of Rochester, Lecture 01, Page 10

Your instructor's

father.

Your instructor.

10

Physics 141. Course Components.

- I am here to help you learn this material, but it is up to you to actually master it:
 - If there is something you do not understand you need to ask for help (come and talk, email, ask after class, etc.)
 - It is my job to teach you you are paying my salary
 - In lecture courses it is difficult to see who needs help. You need to ask for the help you need before you fall behind.

Department of Physics and Astronomy, University of Rochester, Lecture 01, Page 11

11

Physics 141. Course Components.



Frank L. H. Wolfs

Holland Herald Department of Physics and Astronomy, University of Rochester, Lecture 01, Page 12

From KLM

Academic Honesty https://www.rochester.edu/college/honesty/



13

Some examples of what is acceptable in Phy 141?

- · Working together on homework assignments.
- Working together on the analysis of your lab experiments.
- Helping each other understanding difficult concepts of the course.
- · Asking questions.
- Asking for help when you need help.


Frank L. H. Wolfs

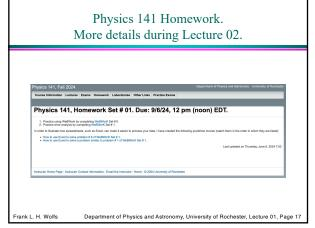
Department of Physics and Astronomy, University of Rochester, Lecture 01, Page 14

14

Some examples of what is NOT acceptable in Phy 141?

- Copying the homework solutions of another student and submitting it as your own.
- Copying the lab report of another student and submitting it as your own.
- Using the lab data collected by a different group.
- Cheating on exams.
- Bringing cell phones to exams.
- If in doubt, ask!





AND NOW

SOMETHING COMPLETELY
DIFFERENT: UNITS!

Frank L. H. Wolls

Department of Physics and Astronomy, University of Rochester, Lecture 01, Page 18

Making measurements. Using units.

- Theories in physics are developed on the basis of experimental observations, or are tested by comparing predictions with the results of experiments.
- Being able to carry out experiments and understand their limitations is a critical part of physics or any experimental
- In every experiment you make errors; understanding what to do with these errors is required if you want to compare experiments and theories.

19

Making measurements. Using units.

- In order to report the results of experiments, we need to agree on a system of units to be used.
- Only if all equipment is calibrated with respect to the same standard can we compare the results of different experiments.
- · Although different units can be used to report different measurements, we need to know what units are used and how to do unit conversions.
- Using the wrong units can lead to







expensive mistakes. http://science.ksc.nasa.gov/mars/msp98/images.html
Frank L. H. Wolfs Department of Physics and Astronomy, University of Rochester, Lecture 01, Page 20

20


The Mars Climate Orbiter.

- The orbiter burned up in the atmosphere of Mars on September 23, 1999.
- The cause of the burn up was due to different units used by different groups and lack of unit conversion:

 - The navigation team used the metric units: kg, m, s.

 The company that built the orbiter used English units: pound, feet, second.

 Someone did not convert the units:



units. Frank L. H. Wolfs Department of Physics and Astronomy, University of Rochester, Lecture 01, Page 21

Making measurements. Which mile? Which inch?

- If you use inches, which
- inches?
 Swedish inches?
 Dutch inches?
 US inches?
- If you use miles, which miles?
 Statute mile?
 Nautical mile?
 Scots mile?
 Irish mile?

• Notes:

- In nautical mile is 1/60th of a degree of latitude.
 In nautical mile is 1,852 m.
 In nautical mile is 1,609 m.
 Department of Physics and Astronomy, Univ.



22

Discovering a new unit while walking Hadrian's Wall: the roman mile: 1.48 km.



Two turrets were built per roman mile.



Department of Physics and Astronomy, University of Rochester, Lecture 01, Page 23

23

Making measurements. Using units.

- In this course we will use the SI System of units:
 - Length: meter (m)
 - Time: second (s)
 - Mass: kilogram (kg)
- The SI units are related to the units you use in your daily
 - Length: 1" = 2.54 cm = 0.0254 m
 - · Conversion factors can be found in the front cover of the book.

The old base SI units.



The old standard of the kg and the old standard of the m. Department of Physics and Astronomy, University of Rochester, Lecture 01, Page 25

25

The base units. The unit of length: changes over time!

- One ten-millionth of the meridian line from the north pole to the equator that passes though Paris.
- Distance between 2 fine lines engraved near the ends of a Platinum-Iridium bar kept at the International Bureau of Weights and Measures in Paris.
- 1,650,763.73 Wavelengths of a particular orange-red light emitted by Krypton-86 in a gas discharge tube.
- Path length traveled by light in vacuum during a time interval of 1/299,792,458 of a second.

Department of Physics and Astronomy, University of Rochester, Lecture 01, Page 26

26

The base units. Their current definitions.

- TIME UNIT: SECOND (s)
 One second is the time occupied by 919,263,170 vibrations of the light (of a specified wavelength) emitted by a Cesium-133 atom.
- LENGTH UNIT: METER (m)
 - Path length traveled by light in vacuum during a time interval of 1/299,792,458 of a second.
- MASS UNIT: KILOGRAM (kg)
 Defined by taking the fixed numerical value of the Planck constant h to be 6.62607015 × 10⁻³⁴ when expressed in the unit J·s, which is equal to kg·m²·s⁻¹, where the meter and the second are defined in terms of c and Δv_{cs} .

Frank L. H. Wolfs

Calibrating the new mass scale.





https://www.nist.gov/si-redefinition/kilogram-kibble-balance

28

AND NOW

SOMETHING COMPLETELY DIFFERENT: ERROR ANALYSIS!

Department of Physics and Astronomy, University of Rochester, Lecture 01, Page 29

29

Error Analysis. Some (but certainly not all) important facts.

- Why should we care?
- Types of errors.
- The Gaussian distribution not all results can be described in terms of such distribution, but most of them can.
- Estimate the parameters of the Gaussian distribution (the mean and the width).
 Error propagation.
- The weighted mean.
- Note: Some of the following slides are based on the slides for a lab lecture, prepared by Prof. Manly of the Department of Physics and Astronomy.

Error Analysis. Is statistics relevant to you personally?

	Month 1	Month 2	
Bush	42%	41%	
Dukakis	40%	43%	
Undecided	18%	16%	

Headline: Dukakis surges past Bush in polls!

Frank I H Wolfs

Department of Physics and Astronomy, University of Rochester, Lecture 01, Page 3

 $\pm 4\%$

31

Error Analysis. Is statistics relevant to you personally?



Analytical medical diagnostics





Effect of EM radiation

Frank L. H. Wolfs

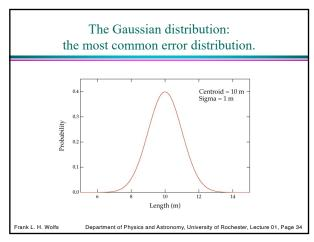
Department of Physics and Astronomy, University of Rochester, Lecture 01, Page 32

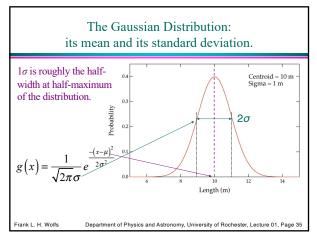
32

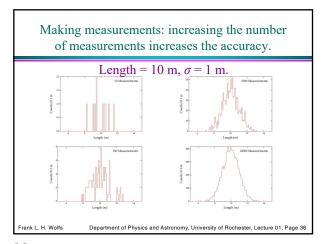
Error Analysis. Type of Errors.

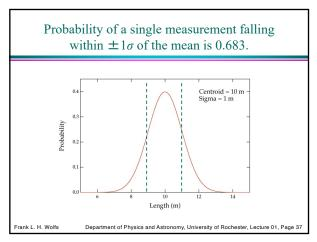
- Statistical errors:
- Results from a random fluctuation in the process of measurement.
 Often quantifiable in terms of "number of measurements or trials".
 Tends to make measurements less precise.
- Systematic errors:
 - Results from a bias in the observation due to observing conditions or apparatus or technique or analysis. Tend to make measurements less accurate.

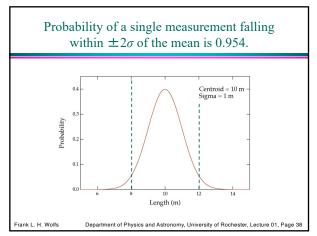
Frank L. H. Wolfs

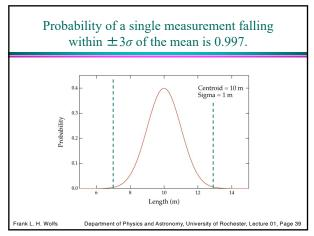












	Do you	ı agree?		
	Month 1	Month 2		
Bush	42%	41%		
Dukakis	40%	43%		
Undecided	18%	16%	±4%	
Headline: 1	Dukakis surg	es past Bush in	polls!	
Frank L. H. Wolfs Departr	ment of Physics and	Astronomy, University of	Rochester, Lecture (1, Page

